## University of Arizona Cooperative Extension 2022 Statewide Needs Assessment

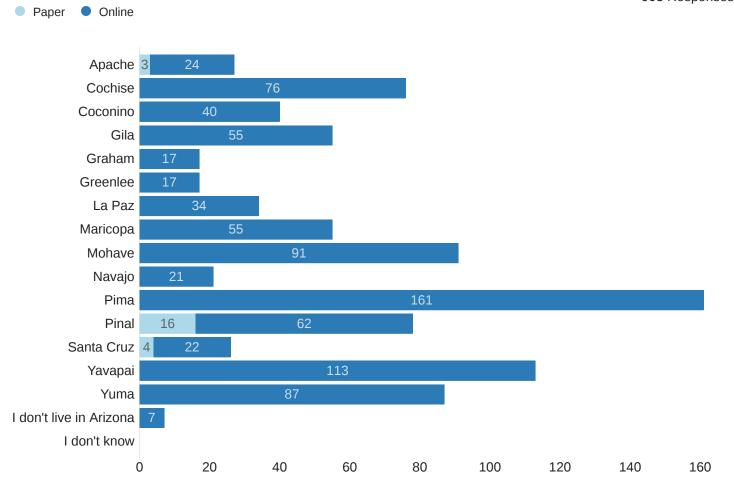
Demographic Results Report - Statewide

October 17, 2022

This is a summary of the demographic items on the survey. It will automatically update as additional people take the survey.

## Which Arizona county do you live in?



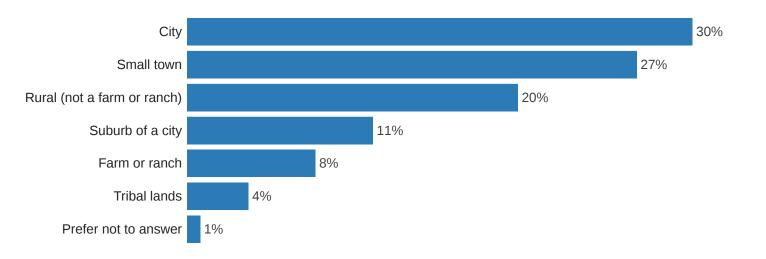


#### **User Language**



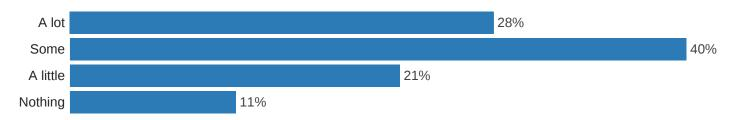
#### Which of the following best describes where you live?

#### 901 Responses



### How much do you know about Cooperative Extension?

852 Responses



## I have participated in a Cooperative Extension program or event.

852 Responses



## I am/have been a Cooperative Extension volunteer.

843 Responses



## I am/have been a Cooperative Extension employee.



#### How old are you? (years)

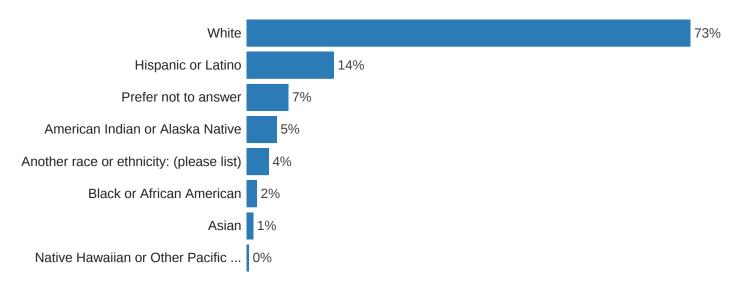
791	R	espo	nses

Field	Min	Mean	Max
How old are you? (years)	0	55	100

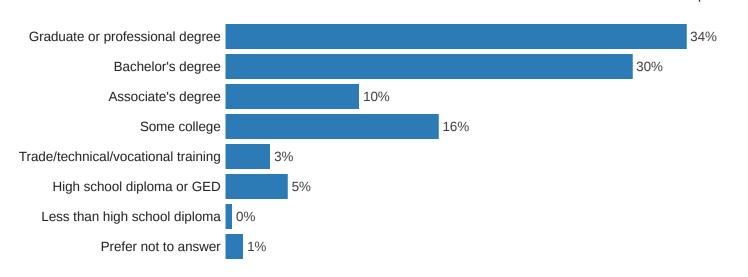
#### Which of the following best describes your race or ethnicity?

(Select each box that applies to you)

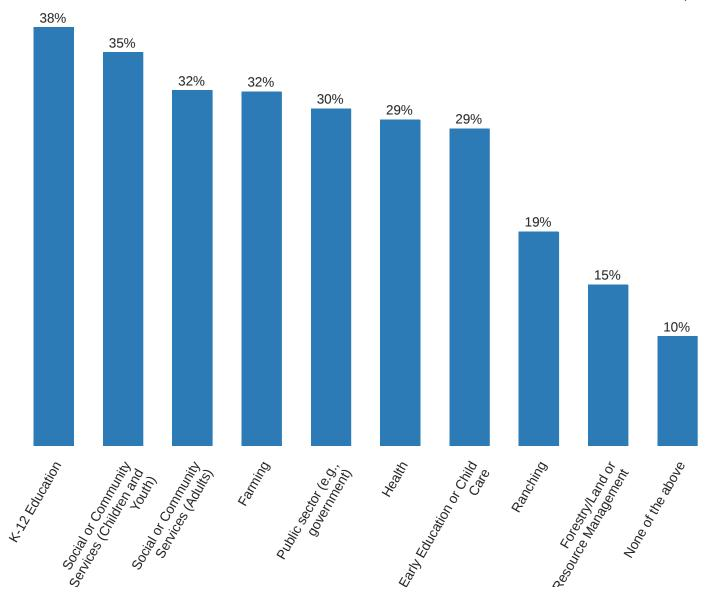
830 Responses



### What is the highest level of education you have completed?



# Do you have experience (work, volunteer, education) in any of the following industries/professions? (Select each box that applies to you)



To view this data at the **county-level**, select one of the following county report links:

- Apache County
- Cochise County
- Coconino County
- Gila County
- Graham County
- Greenlee County
- La Paz County
- Maricopa County
- Mohave County
- Navajo County
- Pima County
- Pinal County
- Santa Cruz County
- Yavapai County
- Yuma County