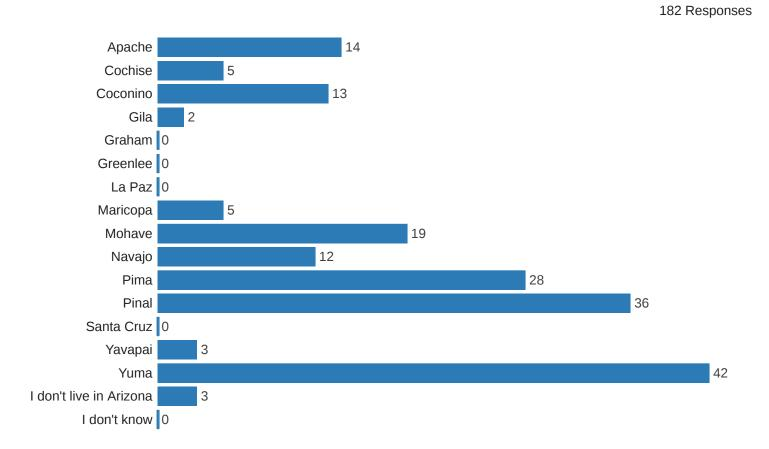
University of Arizona Cooperative Extension 2022 Statewide Needs Assessment

Demographic Results Report - Statewide

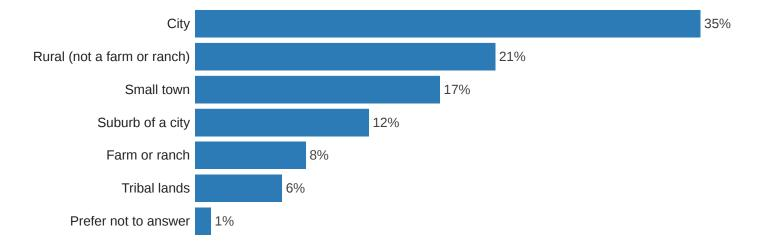
This is a summary of the demographic items on the survey. It will automatically update as additional people take the survey.

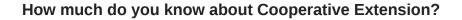


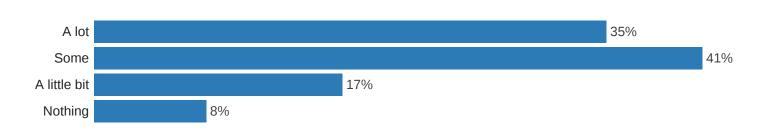
Which Arizona county do you live in?

Which of the following best describes where you live?

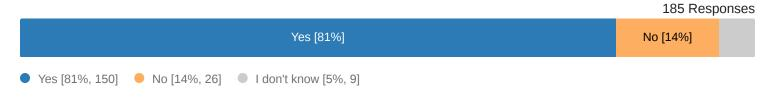
182 Responses







I have participated in a Cooperative Extension program or event.



I am/have been a Cooperative Extension volunteer.

		181 Responses
	Yes [51%]	No [49%]
• Yes [51%, 93]	No [49%, 88]	

I am/have been a Cooperative Extension employee.

		179 Responses					
Yes [21%]	No [79%]						
Yes [21%, 37] No [79%, 142]							
User Language	185 Responses						
		100 1103001363					



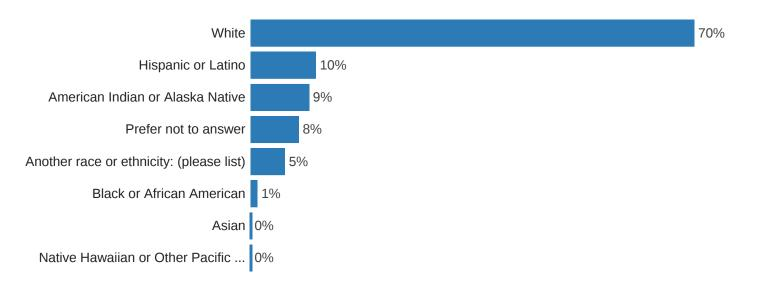
185 Responses

How old are you?

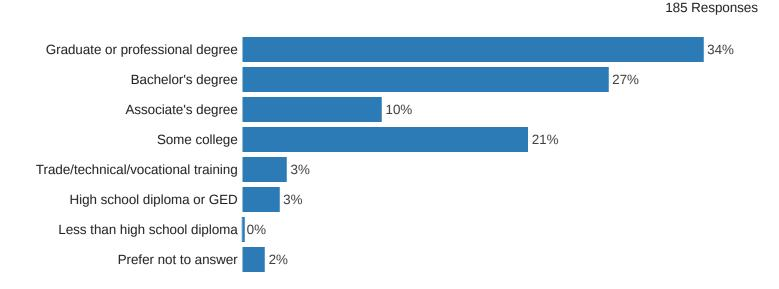
		-	176 Responses
Field	Min	Mean	Max
How old are you? (years)	21	56	90

Which of the following best describes your race or ethnicity?

(Select each box that applies to you)



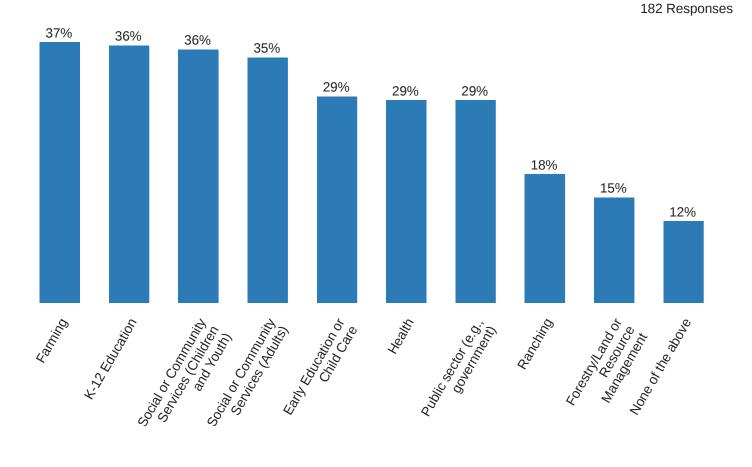
What is the highest level of education you have completed?



3

183 Responses

Do you have experience (work, volunteer, education) in any of the following industries/professions? (Select each box that applies to you)



To view this data at the **county-level**, select one of the following county report links:

- Apache County
- Cochise County
- Coconino County
- Gila County
- Graham County
- Greenlee County
- La Paz County
- Maricopa County
- Mohave County
- Navajo County
- Pima County
- Pinal County
- Santa Cruz County
- Yavapai County
- Yuma County