University of Arizona Cooperative Extension 2022 Statewide Needs Assessment

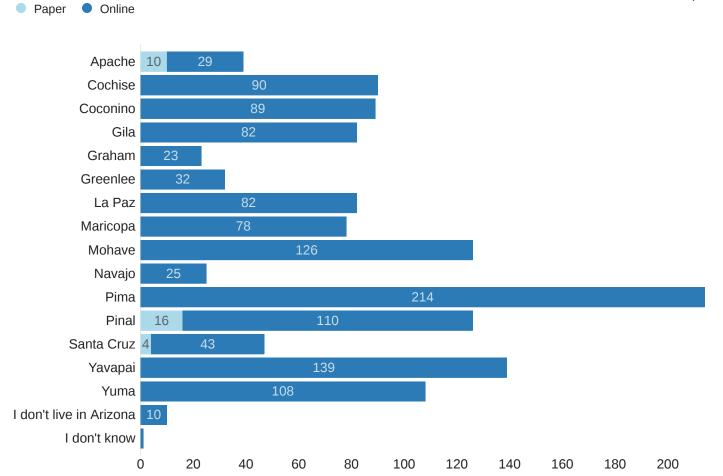
Demographic Results Report - Statewide

October 24, 2022

This is a summary of the demographic items on the survey. It will automatically update as additional people take the survey.

Which Arizona county do you live in?

1311 Responses

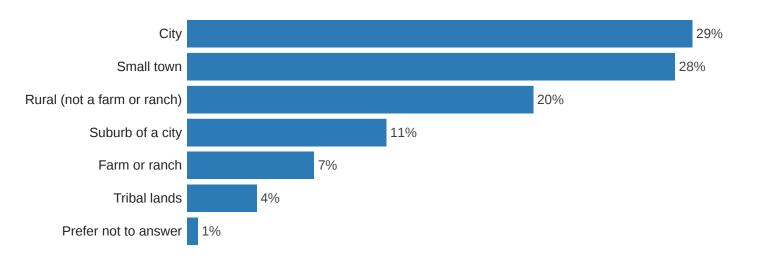


User Language



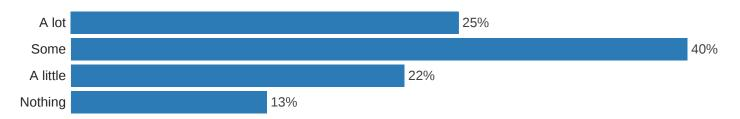
Which of the following best describes where you live?

1306 Responses



How much do you know about Cooperative Extension?

1159 Responses



I have participated in a Cooperative Extension program or event.

1158 Responses



I am/have been a Cooperative Extension volunteer.

1148 Responses



I am/have been a Cooperative Extension employee.



How old are you? (years)

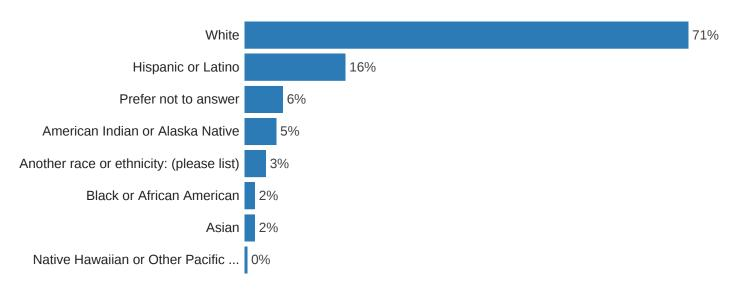
1081 Responses

Field	Min	Mean	Max
How old are you? (years)	0	54	100

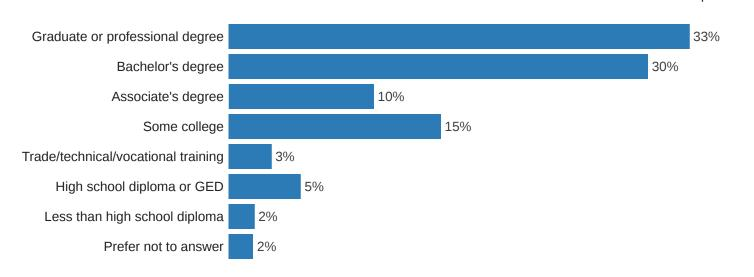
Which of the following best describes your race or ethnicity?

(Select each box that applies to you)

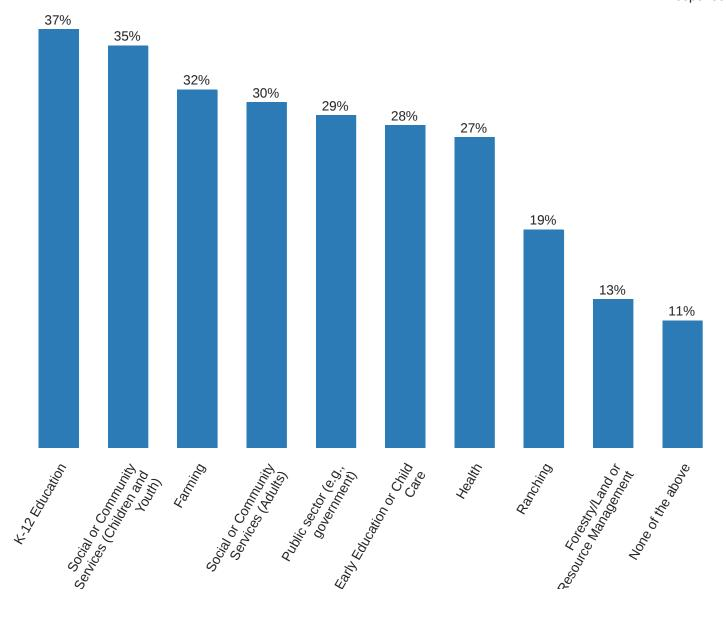
1132 Responses



What is the highest level of education you have completed?



Do you have experience (work, volunteer, education) in any of the following industries/professions? (Select each box that applies to you)



To view this data at the **county-level**, select one of the following county report links:

- Apache County
- Cochise County
- Coconino County
- Gila County
- Graham County
- Greenlee County
- La Paz County
- Maricopa County
- Mohave County
- Navajo County
- Pima County
- Pinal County
- Santa Cruz County
- Yavapai County
- Yuma County