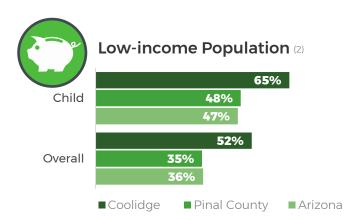
COOLIDGE

healthy starts here-

OUR COMMUNITY

Total Population 14,368







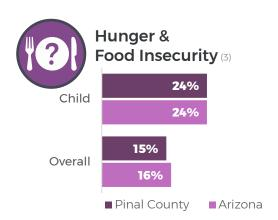


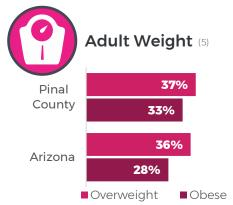
Ate vegetables at least 3 times and fruits 2 times daily (6)

Pinal County

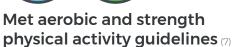
3.4% 5.1%

Arizona







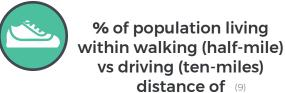


20.3% 21.9%

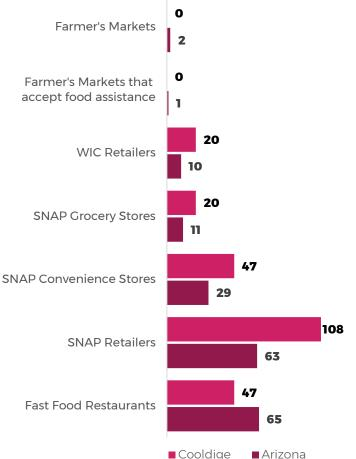
Pinal County

Arizona











0% 0% A Farmers Market 0% 0% A Farmers Market that accepts food assistance benefits 100% 9% A WIC Retailer 9% 100% A SNAP Grocery Store 25% 100% A SNAP Convenience Store 100% **37%** Any SNAP Retailer

A Public Park

23%

49%

0%

12%

A Fast Food Restaurant

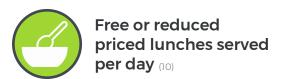
A Walking or Biking Trail

A Recreational Area

99% 0%

99%

99%



2,486

School Year

Summer



Households with no available vehicle

Coolidge

4%

Pinal County

Arizona

(1) U.S. Census Bureau (2010). 2010 Decennial Census

(2) U.S. Census Bureau (2016). 2015 ACS 5-Year Estimates

(3) Feeding America (2016). Food Insecurity in the United States. map.feedingamerica.org

(4) (5) Arizona Department of Health Services (2017).

(6) (7) Arizona Department of Health Services (2017).

(8) (9) See Methodology.

(10) Arizona Department of Education (2017).

(11) U.S. Census Bureau (2016). 2015 ACS 5-Year Estimates

Coolidge Fact Sheet :: Sept 2017

This material was funded by USDA's Supplemental Nutrition Assistance Program SNAP through the AZ Health Zone. This institution is an equal opportunity provider.

